

SUITE 1420 7,187 RSF

### **AVAILABLE**

# LAYOUT/CONDITION

High-End Creative Pre-Built

## **VIEWS**

Hudson River Exposure

#### **OTHER**

12'8" ceiling height to slab

Amazing natural light

Proximity to passenger elevator Space can be combined with suite 1425 for a total of 20,234 RSF

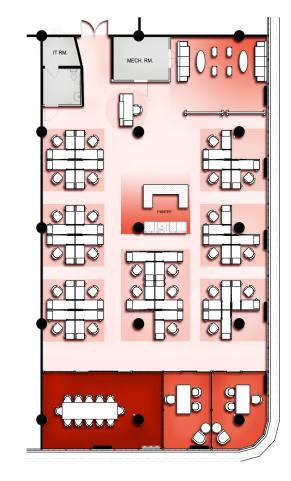
11th Avenue

## TRANSPORTATION


- cíti bike
- **■** M23

## **PROPERTY FEATURES**

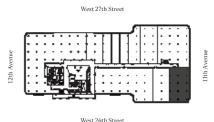
- Landmark property located in the heart of Chelsea
- Expansive Hudson River and city views
- Modernized on-site fitness center offering training sessions
- Nationally celebrated food hall operator
- Dynamic multimedia event space
- Urban rooftop garden and beekeeping program
- RxWell platform offering best in-class comprehensive health practices



West 26th Street



**VIRTUAL TOUR** 



SCALE: N.T.S.